RESEARCH ARTICLE



Copyright © 2018 American Scientific Publishers All rights reserved Printed in the United States of America Advanced Science Letters Vol. 24, 9489–9492, 2018

Ballistic Performance Investigation of Hybrid Ramie-Hard Facing Metal Reinforced Polymer Composite

Alaya Fadllu Hadi Mukhammad^{1,*}, Bambang Setyoko¹, Murni¹, Mujiyono², and Didik Nurhadiyanto²

¹Mechanical Engineering, Vocational School, Diponegoro University, Indonesia ²Mechanical Engineering, Yogyakarta State University, Indonesia

This research studied Level III-A-IV NIJ standard ballistic performance of Hybrid Ramie-Hard-facing Metal Reinforced Polimer Composite. Hard-facing metal layers were expected to withstand the sharpness of bullets and residual impact energy absorbed ramie fiber layer. Hybrid biocomposite panels were manufactured by hand lay up-press molding method. The panel had volume fraction of fiber about 60%. Bullet speed before and after penetration were also measured to determine the remaining impact energy that occurs. The panels had been tested according to National Institute of Justice (NIJ) standard balastic testing for Level III-A-IV. The test results showed that Hybrid Composite Panels had a resistant to high impact penetration of the bullet for level III-A but failed to level IV of NIJ standard 2.255.1.9 On: Wed. 28 Nov 2018 03:51:06

Keywords: Biocomposite, Ramie Fiber, Hardfacing, Level III-A-IV.

1. INTRODUCTION

Over the last few decades, the search for lighter armor materials with better performance armor materials has continued unabated due to increasing sophistication in the weapons industry.¹ Polymer Matrices Composites (PMCs) have been the focus of modern research for high performance armor materials. They possess excellent mechanical properties such as high specific strength, high specific stiffness, high fracture toughness, increased fatigue life and high corrosion and puncture resistance. In addition, PMCs are popular due to ease of fabrication. Hybridization is one of the effective ways of improving energy absorption capability of PMCs. The behavior of hybrid composites under ballistic impact loading conditions should be well understood.²

Many researchers have investigated the response of natural fiber composite materials to ballistic impact.³ Investigated Preliminary Investigation on Bulletproof Panels Made from Ramie Fiber Reinforced Composites for NIJ Level II, II-A, and IV while.¹ Report on the response of natural fiber composites to ballistic impact by fragment simulating projectiles. Rohen et al.⁴ studied Ballistic Efficiency of an Individual Epoxy Composite Reinforced with Sisal Fibers in Multilayered Armor. The armor systems consist of a number of layers performing a specific role in destroying a projectile and absorbing the impact energy. In general, there can be distinguished hard and soft layers.⁵ From the references, no previous study has investigated the natural fiber composite hybrid with high hard-facing material. The function of hard facing material is to destroy of the bullet sharpness. While, the soft layer obtained from ramie composite.

2. EXPERIMENTAL DETAILS

The epoxy resin used in this research is eposchonbakelite EPR174 Bisphenol A-epichlorohydrin and its hardener eposchon-Versamide 140 Polyaminoamide. The composition between epoxy and hardener were 1:1. The Epoxy resin was provided by PT Justus Kimia Raya. The ramie (*boehmeria nivea*) was retrieved from Koppontren Darussalam, Garut, West Java, and then wattle with ATBM in Gamlong region, Yogyakarta. The SMAW Electrode wire used HV 800 and MG DUR 65 that were supplied from Nikko Steel and Tira Austenite. Hard facing materials were manufactured by SMAW process. Stainless steel was 8 mm thick used as a parent metal and was purchased from commercial market.

Adv. Sci. Lett. Vol. 24, No. 12, 2018

1936-6612/2018/24/9489/004

^{*}Author to whom correspondence should be addressed.

RESEARCH ARTICLE




Fig. 1. Processing of ramie.




Fig. 2. (a) One layer HM welding (b) weld metal on stainless steel parent metal (c) the metal after turning process.

	Average hardness before hardening	Average hardness after hardening
Electrode type	(HRC)	(HRC)
NIKKO steel HV 800	32,32	53,73
MG DUR 65	43,37	52,30

ed, 2 The processing, ramie and ramie fibers woven shows in Figure 1: Ramie fibers were soaked 5% wt NaOH during 2 hours, by then dried it naturally. Next, it were weaved by manual weaving tool process (ATBM). It was 100 mm \times 100 mm wide, about 3 mm thick and 20 ± 5 gram weight every layer.

Electrode used to made hardfacing material, i.e., Nikko steel HV 800 and MG DUR 65. Welding process of SMAW using

No.	Stacking of sequence	Speciment code	Hard facing thickness (mm)	Composite thickness (mm)	Composite density (g/cm ³)	Reinforced type	Ballistic level
1	0/90/0/90/0/90/0/90/0/90/0/90/0/90	C ₁	5–6	24	2,7	Ramie	IIIA
2	0/90/HF/0/90/0/90/0/90/0/90/0/90	C ₂	5–6	29	2,4	Ramie + HV800	IIIA
3	0/90/M/0/90/0/90/0/90/0/90/0/90	C ₃	5–6	31	2,1	Ramie + HV800	IV
4	0/90/M/0/90/0/90/0/90/0/90/0/90/0/90	C ₄	5–6	31	2,1	Ramie + MGDUR 65	IV

Table II. Bullets and guns.

level		A .	NIJ Standard 0101.04 Velocities	
Level IIA	9mm 124 gr. FMJ RN .40 Caliber 180 gr. FMJ		1120 ft/s 1055 ft/s	
Level II	9mm 124 gr. FMJ RN .357 Magnum 158 gr. JSP	Smm 357Mag.	1205 ft/s 1430 ft/s	
Level IIIA	9mm 124 gr. FMJ RN .44 Magnum 240 gr. JHP	9mm 44 Mag.	1430 ft/s 1430 ft/s	
Level III	7.62mm NATO 148 gr. (.308 Caliber) FMJ	7.62mm (.308 cal.)	2780 ft/s	
Level IV	30.06 166 gr. (.30 Caliber) M2AP Armor Piercing	30.06 (.30 Cal.)	2880 ft/s	

Fig. 3. Types and sizes of different kinds of bullets.

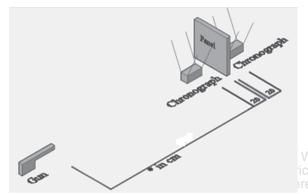


Fig. 4. Chronograph setting up.

current 120 A on the stainless steel material. It was welded paralelly and 2 layers (Fig. 2). Then parent metal layer was removed by turning machine process until the main weld metal layer. The thickness of weld metals was aproximately 5-7 mm. Hard facing material hardened to increase the hardness of hard facing materials showed in Table I.

Futhermore, ramie lamina was heated at 110 °C for an hour to decrease moisture. The dimension of the composite is about 100×100 mm. Volume fraction of the composite had 60% with different thickness which depends on the number of ramie layers, see Table II. The composite was made with hand lay up method and molding pressure.

Guns and bullets used in this research based on NIJ standard level III-A are a magnum gun and FMJ 9 mm 124 gram bullets, see Figure 3. The test level IV using SS2 gun and the projectile Wed had 5.56×45 mm NATO calibre is shown in Figure 3.

ican SciBullet speed before and after hit the panel were measured red busing Chronograph Prochrono produced by Competition Elec-

tronic. Chronograph were placed 20 cm from bulletproof panel. Bullet proof panel were placed 5 m for level III-A and 20 m for level IV from weapon, see Figure 4. All speciment shot one time from in front of bulletproof panel.

3. RESULTS AND DISCUSSION

Ballistic test result for level IIIA and IV shows in Table II. From the table shows that ballistic test in speciment C_1 and C_2 able




Fig. 5. (a) C₂ speciment (b) C₄ speciment.

Table III. Ballistic test result of speciment in level IIIA-IV standar NIJ.

No.	Specimen	Results	Projectile speed before the crash (ft/s)	Projectile speed after the crash (ft/s)
1	C ₁	Not through	1360	-
2	C ₂	Not through	1337	-
3	C ₃	Through	3218	948
4	C ₄	Through	3040	Not detected

to withstand the projectile penetration level III-A. Delamination ramie layer using hardfacing so clear, see Figure 5.

The ballistic test shows that specimen C_3 and C_4 did not able to withstand the projectile penetration level IV. The failure mode was fiber fracture, delamination and shear cutout. The dominant failure modes of the composites suggested similar results to that reported by Wambua et al.,¹ here the delamination occurred between hard-facing layer and ramie layer.

4. CONCLUSION

To sum up this experiment, ballistic test level III-A shows that the composite speciment of ramie 14 laminas hybrid with one layer hardfacing material able to withstand the projectile penetration. Also ballistic test level IV shows that all of speciment of ramie 14 laminas hybrid with one layer hardfacing material did not able to withstand the projectile penetration. This failure influenced by fiber fracture, delamination and shear cut-out.

References and Notes

- P. Wambua, B. Vangrimde, S. Lomov, and I. Verpoest, Compos. Struct. 77 (2007).
- K. S. Pandya, J. R. Pothnis, G. Ravikumar, and N. K. Naik, *Mater. Des.* 44 (2013).
- E. Marsyahyo, Jamasri, H. S. B. Rochardjo, and Soekrisno, *Journal of Industrial Textiles* 39 (2009).
 L. A. Rohen, F. M. Margem, S. N. Monteiro, C. M. F. Vieira, B. M. de Araujo,
- and E. S. Lima, Mater. Res. 18 (2015).
- J. Godzimirski, J. Janiszewski, M. Rośkowicz, and Z. Surma, *Maintenance and Reliability* 17, 3 (2015).

Received: 15 September 2017. Accepted: 20 October 2017.

IP: 182.255.1.9 On: Wed, 28 Nov 2018 03:51:06 Copyright: American Scientific Publishers Delivered by Ingenta